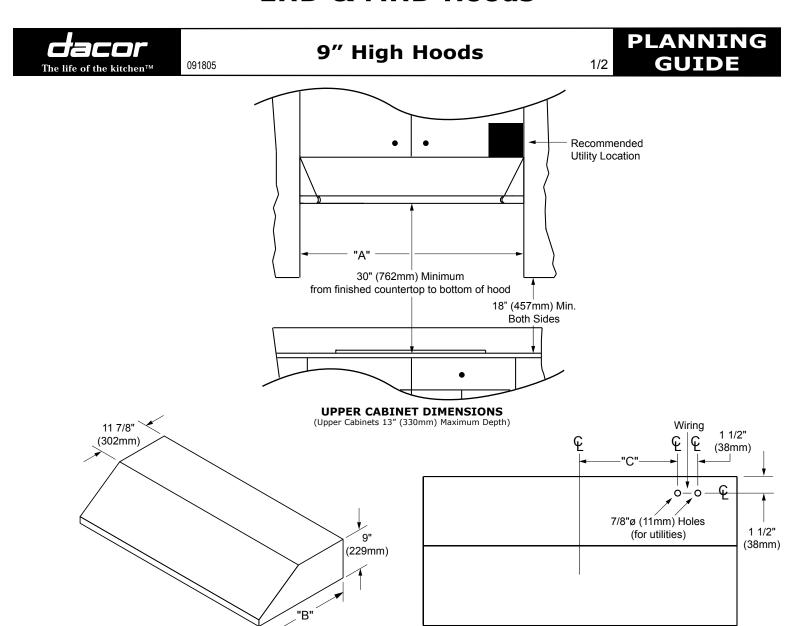
EHD & MHD Hoods



HOOD TOP VIEW ELECTRICAL LOCATION

Model No.	"A" Cutout Width	"B" Overall Depth	"C" Conduit Location	Dedicated Circuit Required	Total Connected Load	Approximate Shipping Weight
EHD3009	30" (762mm)	- 24" (610mm)	9" (229mm)	120VAC, 60Hz, 15A (Breaker)	1.4kW (12A)	67 lbs.
EHD3609	36" (915mm)		8" (203mm)			68 lbs.
EHD4209	42" (1067mm)		17" (432mm)			85 lbs.
EHD4809	48" (1219mm)		14 7/16" (367mm)			92 lbs.
EHDR3009	30" (762mm)		9" (229mm)			59 lbs.
EHDR3609	36" (915mm)		8" (203mm)			64 lbs.
EHDR4209	42" (1067mm)		17" (432mm)			86 lbs.
EHDR4809	48" (1219mm)		14 7/16" (367mm)			80 lbs.
MHD3009	30" (762mm)	22 1/2" (571mm)	9" (229mm)			49 lbs.
MHD3609	36" (915mm)		8" (203mm)			58 lbs.
MHD4809	48" (1219mm)		14 7/16" (367mm)			100 lbs.

Web: http://www.dacor.com Corporate Phone: 800-793-0093

OVERALL DIMENSIONS

Specifications are subject to change without notice. See installation instructions for additional details. L65338 rev C

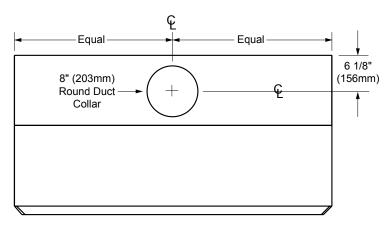
7.1

EHD & MHD Hoods



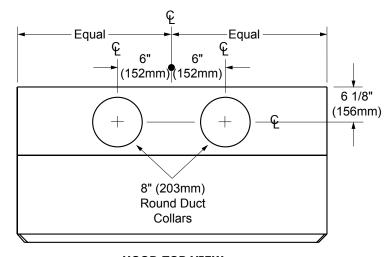
9" High Hoods 062805

PLANNING GUIDE 2/2



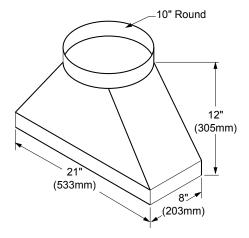
HOOD TOP VIEW EXHAUST LOCATION

(3009/3609 Models Only)



HOOD TOP VIEW EXHAUST LOCATION

(4209/4809 Models Only)



ATD10 RECOMMENDED CUSTOM TRANSITION (For use with 4209/4809 Models)

Web: http://www.dacor.com Corporate Phone: 800-793-0093

NOTES:

- An Internal Blower is included with EHD/MHD models. Blower Ratings: 1200 CFM on EHD/MHD 48" and 42", 600CFM on EHD/MHD 36" and 30".
- Remote Blower is required for EHDR models.