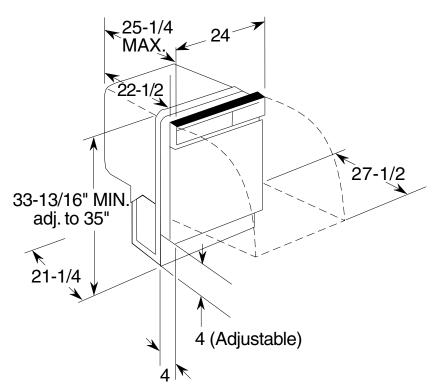


# $Profile^{^{\!\scriptscriptstyle{oldsymbol{M}}}}$

### PDW8200/80J – GE Profile™ Stainless Built-In Dishwasher

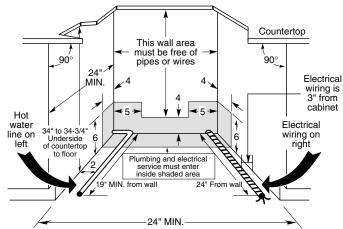
## Built-In Dishwasher Dimensions (in inches)



#### **Electrical Rating**

Voltage AC	. 120
Hertz	60
Total connected load amperage	9.1
Calrod® heater watts max	. 875

For use on adequately wired 120-volt, 15-amp circuit having 2-wire service with a separate ground wire. This appliance must be grounded for safe operation.









As an ENERGY STAR® partner, GE has determined that this product meets the ENERGY STAR® guidelines for energy efficiency.

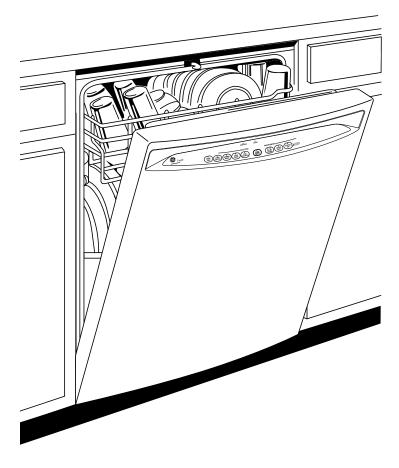
For answers to your Monogram,® GE Profile™ or GE appliance questions, visit our website at

GEAppliances.com or call

GE Answer Center® service, 800.626.2000.



#### PDW8200/80J – GE Profile™ Stainless Built-In Dishwasher



#### **Features and Benefits**

- One-Piece Color Wrap Contour Door Provides a rich contemporary look in any kitchen
- Bright Annealed Stainless Steel Interior A lustrous finish and lasting beauty that resists stains and corrosion
- Giant Tub with Maximum Capacity Nylon Racking Holds tall and oversized items; washes
  16 place settings at once
- Removable Upper Rack Pulls out completely to allow for washing items as large as a 20 gallon stockpot
- 2/4/8-Hour Delay Start Makes it easier than ever to wash dishes at any hour taking advantage of reduced energy rates or washing dishes even when the family is asleep
- QuietPower<sup>™</sup> 5 Sound Package Features an enhanced sound-deadening system to seal in sound, keeping the kitchen remarkably quiet
- 6-Level BrilliantClean™ Towerless Wash System with CleanSensor™ Scrubs dishes clean with three full-sized wash arms, six levels of wash action and a sensor that continually monitors and adjusts the wash cycle for a superior clean
- Model PDW8200JWW White on white
- Model PDW8200JCC Bisque on bisque
- Model PDW8200JBB Black on black
- Model PDW8280JSS Stainless steel

