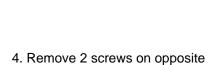
Door Reversal

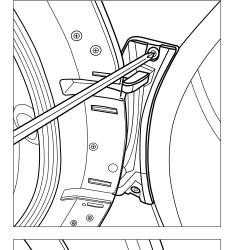
1. Disconnect power supply to unit.



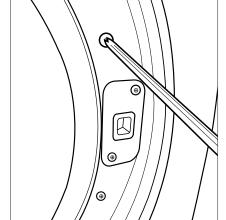
3. Lift the door and remove from dryer.



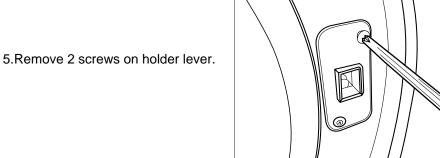
side of door hinge.



6. Locate door at the other side and reassemble door to dryer.



7. Reassemble holder lever.



8. Reassemble 2 screws in remained holes.

