

092105

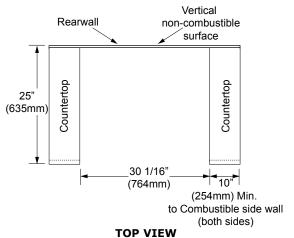
## 30" Wide, Epicure™ Dual-Fuel Range

PLANNING GUIDE

1/2

28 1/2" (724mm) — 27" (686mm) Handle Front Edge of Bullnose 26" (660mm) Face of Control Panel/Oven Door Rear of Control Panel/Oven Door 24 3/8" (619mm) 6" (152mm) Backguard 1 9/16" When Backguard and (40mm) Side Panels are removed, the overall depth decreases by 1" (25mm) 35 3/4" - 37 3/4" Finished Side Panel: (908mm - 959mm) Accessory 3" (76mm)

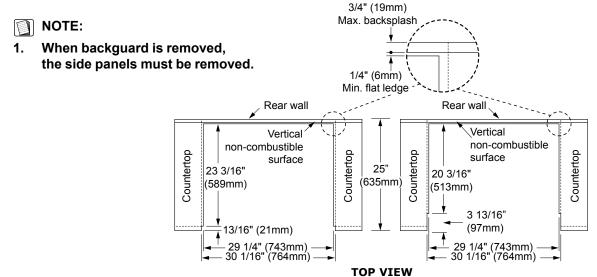
SIDE VIEW



### COUNTERTOP CABINET DIMENSIONS

(Slide-In, Freestanding Installation)

**CUTOUT DIMENSIONS** 



(Slide-In, Self-Rimming Installation with Side Panels and Backguard Removed)

(Slide-In, Self-Rimming Installation using accessory 3" Side Panels, Backguard Removed) (ERD30 Only)

Web: http://www.Dacor.com Corporate Phone: 800-793-0093 Specifications are subject to change without notice. See installation instructions for additional details.

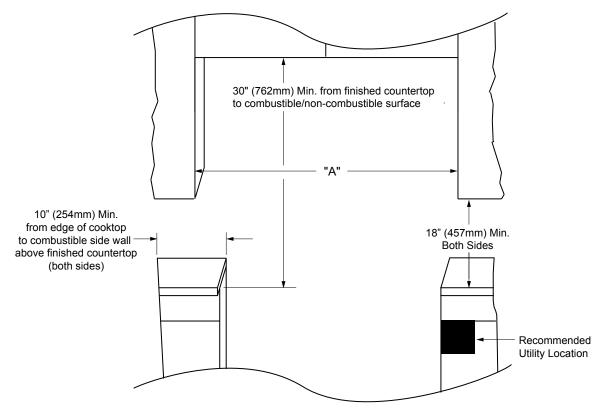


081106

# 30" Wide, Epicure™ Dual-Fuel Range

PLANNING GUIDE

2/2



#### **UPPER CABINET DIMENSIONS**

(Upper Cabinets 13" (330mm) Maximum Depth)

Model No.	"A" Minimum Hood Width	"A" Recommended Hood Width	
ERD30	20" (762mm)	36" (914mm)	
ERD30LP	30" (762mm)		

Model No.	Dedicated Circuit Required	Total Connected Load	Gas Type	Approximate Shipping Weight
ERD30	240VAC, 4-wire, 60Hz, 30A (Breaker)	4.1kW (21A)	Natural	- 370 lbs.
ERD30LP			Liquid Propane	

#### NOTES:

- 1. Utilities may be located in the lower left corner of the adjacent right cabinet. (Recommended)
- 2. Contact your local building department to verify compliance with local code interpretation.
- 3. Dacor rear top trim (part# 26793; shipped with unit) must be used if backguard and side panels are removed.
- Dacor 3" wide side panels (left and right side: part# AESP03; available as an accessory) (ERD30 Model Only).
- 5. ERD30 Range can be installed with slim (ERV/PRV) downdraft ventilation.
- 6. See the Combination Installation (CI) Section if installing with a downdraft.
- 7. Toe skirt sold separately (part# AETS30).