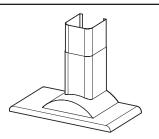
SPECIFICATION SHEET



KEX7788 SERIES RANGE HOODS



For use with external blowers.

This contemporary Eurodesign range hood is dramatically simple, and simply dramatic. But not to be outdone, performance is dramatic as well.

FEATURES

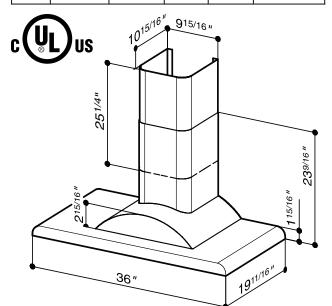
- Italian design
- Wall mount
- Finish: 304 Stainless Steel #4 Brushed
- Width: 36"
- Telescopic flue accommodates 8' to 9' ceilings
- 8" round duct connector/backdraft damper
- Halogen lighting (2 x 20 watt, Type JC 12V 20W G4 Base - bulbs included) with multilevels from bright cooktop illumination to a low nighttime setting
- Advanced, electronic push-button controls feature delay shutoff
- Exterior mounted blower available in either 600, 900, 1200, or 1500 cfm
- Four-speed motor controls
- Delay timer control automatically shuts off range hood after ten minutes
- Special control indicates when it's time to clean the filter
- Dishwasher-safe filter features a quick-release latch and decorative cover plate
- Heat Sentry[™] automatically turns blower to high speed when excess cooking heat is detected
- For indoor use only

OPTIONS

- Replacement grease filters available (Part No. SB08087131)
- Flue extension for 10' ceiling (39" length) (Model FEXTK7788SS)
- Interior blower (K7788 Series) available, providing 440 cfm exhaust
- 8" to 10" transition (Model 414)

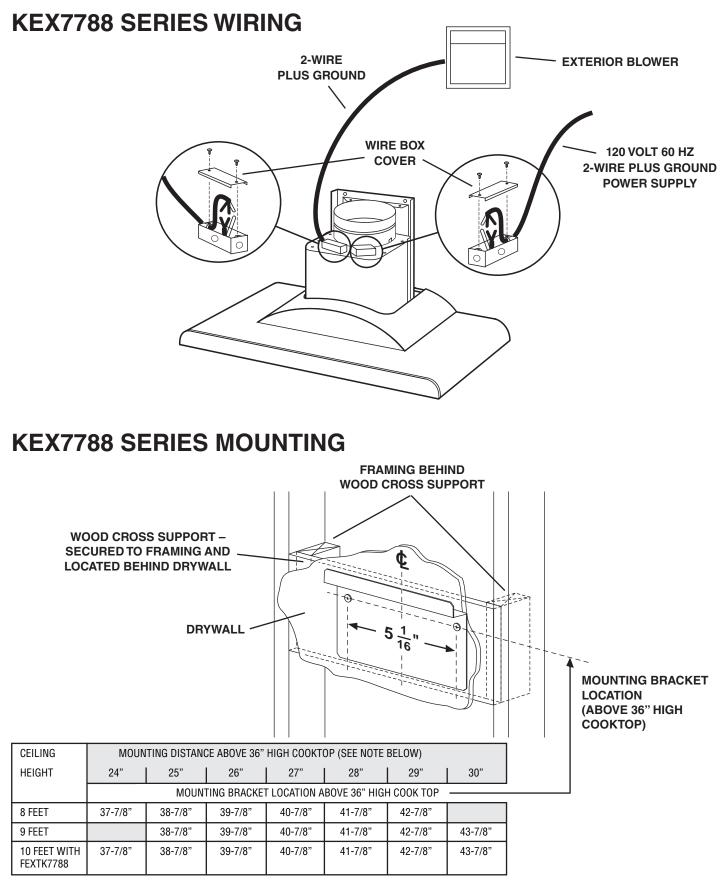
SPECIFICATIONS

WITH OPTIONAL BLOWER MODELS		BLOWER CFM	VOLTS	AMPS	DUCT
EB6		600 max.	120	0.43 (lights only) + 6.0 max. (blower only)	8-in. round at the hood. See blower specs for duct requirements.
EB9	wall or roof mount remote blowers	900 max.			
EB12		1200 max.			
EB15		1500 max.			
ILB3		280 max.			
ILB6	attic installed	600 max.			
ILB9	inline blowers	800 max.			
ILB11		1100 max.			



BE	ST	Hartford, Wisconsin	ww	w.BestRangeHoods.com	800)-558-1711
BEST	Dru	mmondville, QC, Cana	ada	www.BestRangeHoods.c	om	866-737-7770

REFERENCE	QTY.	REMARKS	Project	
			Location	
			Architect	
			Engineer	
			Contractor	
			Submitted by	Date



NOTE: Minimum hood distance above cooktop must not be less than 24".

A maximum of 30" above the cooktop is highly recommended for best capture of cooking impurities.

best

Distances over 30" above the cooktop are at the installer's and user's discretion - providing that ceiling height and flue length permit.