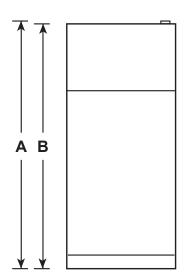
GPE16DTH

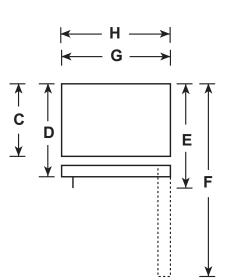
GE Appliances ENERGY STAR® 15.5 Cu. Ft. Recessed Handle Top-Freezer Refrigerator

DIMENSIONS AND INSTALLATION INFORMATION (IN INCHES)

OVERALL DIMENSIONS	Height to top of hinge (in.) A	64-3/4
	Height to top of case (in.) B	64-1/4
	Case depth without door (in.) C	25-3/4
	Case depth less door handle (in.) D	29-1/2
	Case depth with door handle (in.) E	29-1/2
	Depth with fresh food door open 90° (in.) F	55-7/8
	Width (in.) G	28
	Width with door open 90° with door handle (in.) H	28-1/2
AIR CLEARANCES	Each side (in.)	3/4
	Top (in.)	1
	Back (in.)	2



FRONT VIEW



TOP VIEW









GPE16DTH

GE Appliances ENERGY STAR® 15.5 Cu. Ft. Recessed Handle Top-Freezer Refrigerator

FEATURES AND BENEFITS

2014 ENERGY STAR® qualified

Recessed handles - Flush with the surface and ideal for tight spaces

Upfront temperature controls - Easy-to-use controls regulate both fresh food and freezer sections

Full-width and multi-level adjustable wire shelves - Conveniently holds tall or odd-shaped items in the fresh food section

Equipped for optional icemaker - Easily accommodates the installation of an icemaker

Adjustable-humidity drawers - Controls helps food stay fresh

Gallon door storage - Larger items are easily accommodated in the door

Adjustable wire freezer shelf - Easily adjusts between two positions to accommodate items of all shapes and sizes

Spillproof freezer floor - Seamless design of the freezer floor wipes up easily for quick cleanup


Model GPE16DTHWW - White

Model GPE16DTHCC - Bisque











partner, GE has determined that this product meets the ENERGY STAR guidelines for energy efficiency.